

Description

Xsis Electronics "XHJ6x" Series High Temperature 32.768 KHz, Real Time Clock oscillators are designed and processed to operate over an extended temperature range of -55°C to 200°C. These oscillators are offered in a low profile, hermetically sealed resistance welded 5x7mm ceramic package.

High temperature materials and proven processes are utilized to provide high reliability and long life at extreme temperatures.

In addition, the quartz crystal is mounted at four points to provide excellent shock and vibration resistance.

Features

- Crystal Mounted at 4 Points
- Ultra Low Current (40 uA Max. at 3.3V)
- Pb-free /RoHS Compliant
- > 20KG (0.3 mS) Shock Resistance
- 1.7V to 3.8V operation
- 100% testing over operating temperature range
- Tristate Output Option
- Hermetically Sealed, Ceramic Package
- Tape & Reel packaging available
- Made in USA. ECCN: EAR99


Applications

- Downhole Drilling Operations
- High Shock & Vibration
- High Temperature Avionics
- Gun Launched Munitions
- Jet Engine Sensors

Package Specifications & Outline:

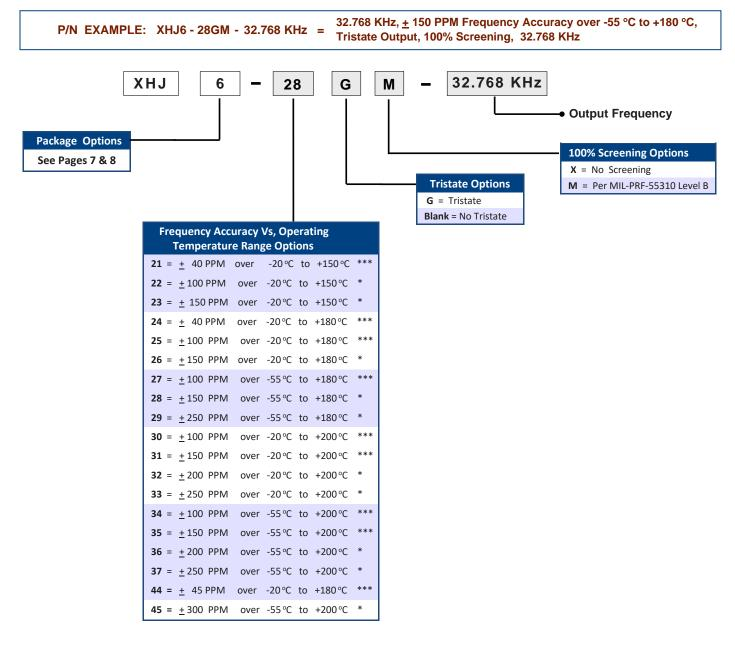
- Package: Ceramic 90% AL₂ O₃
- Seal: Hermetic Resistance Welded
- Weight: 0.3g typical, 0.6g Max.
- Thermal Resistance, Junction to Case (θ_{JC}): 38 °C / Watt
- Solder Reflow, Temp./Time: 260 °C Max for 10 Seconds Max.
- Pad Finish: 1.27 to 2.2 µm gold over 1.27 to 8.9 µm nickel
- Lead Material & Finish: Kovar, 40 to 70 μ inches gold over 100 to 250 μ inches Nickel

Contact Xsis Electronics at xsis@xsis.com for any special requirements.





ORDERING INFORMATION (Please build your part number from options below):



*** Tight Stability * Standard Stability

Contact Xsis Electronics at xsis@xsis.com (913-631-0448) for any special requirements.



Electrical Specifications

Parameter	1.7 VDC to 3.8 VDC
Output Frequency	32.768 KHz
Frequency Stability Vs Temperature	See Ordering Information on Page 2
Operating Temperature Range	See Ordering Information on Page 2
Supply Voltage (Vdd)	1.7 to 3.8 VDC
Input Current (no Load)	40 μ A Max. (< 10 μ A in disabled state)
Output Waveform	Square Wave
Output Duty Cycle (at 50% Output Level)	50/50% Typical, 48/52% Max.
Output High Level	0.9 Vdd Min.
Output Low Level	0.1 Vdd Max.
Output Load	10K // 15 pF
Rise & Fall Times (Typical Load)	25 nS Typical, 50 ns Max. (10% to 90% Output Levels)
Enable/Disable (E/D)	E/D Input \geq 0.7 Vdd or Open : Normal Output E/D Input \leq 0.3Vdd: High Impedance
Start-Up Time	15 mS Max.
Aging at 70 °C	\pm 3 PPM Max. first year, \pm 2 PPM Max. per year thereafter
Absolute Maximum Applied Voltage	+ 4.5VDC
Storage Temperature	-55 °C to + 225 °C

For special requirements, such as, tighter output symmetry, faster start-up time, PIND screening, etc., please contact Xsis Electronics at xsis@xsis.com or call us at 913-631-0448.



Packaging Options:

Standard Packaging in ESD foam trays Tape & Reel, EIA-481-A Compliant is available at additional cost

Thermal Characteristics:

Junction to case Thermal Constant (θ_{JC}): 38 °C / Watt

Environmental Specifications:

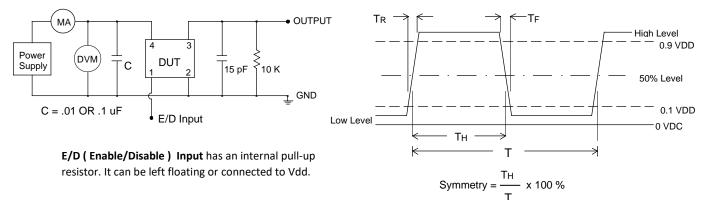
XHJ6x series oscillators are designed to meet or exceed the Environmental tests specified below. Customized screening and environmental testing are also available to meet your special requirements.

Test	Test Conditions
Vibration	0.06" DA, 30 G peak, 10 - 2000 Hz, MIL-STD-202, Method 204, Cond. G
Shock	5000 G, 0.3 mS, half-Sine, MIL-STD-883, Method 2002, Cond. D
Temperature Cycling	MIL-STD-883, Method 1010, Cond. C
Thermal Shock	MIL-STD-202, Method 107, Cond. B
Seal (Fine and Gross)	MIL-STD-883, Method 1014 Cond. A & C
Burn-in	160 Hours, 125 °C, Nominal Supply Voltage & Load
Altitude	MIL-STD-202, Method 105, Cond. C
Constant Acceleration	MIL-STD-883, Method 2001, 5000 G
Moisture Resistance	MIL-STD-202, Method 106, Vibration Sub Cycle Omitted
Solderability	MIL-STD-202, Method 208
Resistance to Soldering Heat	MIL-STD-202, Method 210, Cond B. or C as applicable
Resistance to Solvents	MIL-STD-202, Method 215
Internal Water Vapor Content	MIL-STD-883, Method 1018
ESD Classification	MIL-STD-883, Method 3015, Class 1C, HBM 1000 to 1999
Moisture Sensitivity Level	J-STD-020, MSL=1

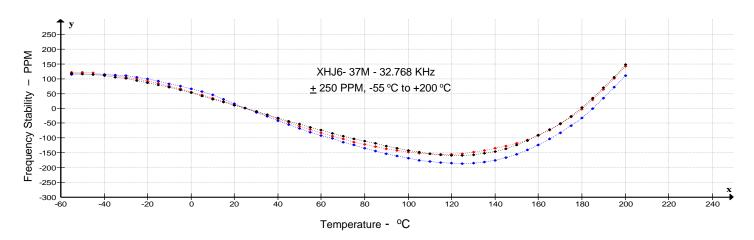


HCMOS Test Circuit



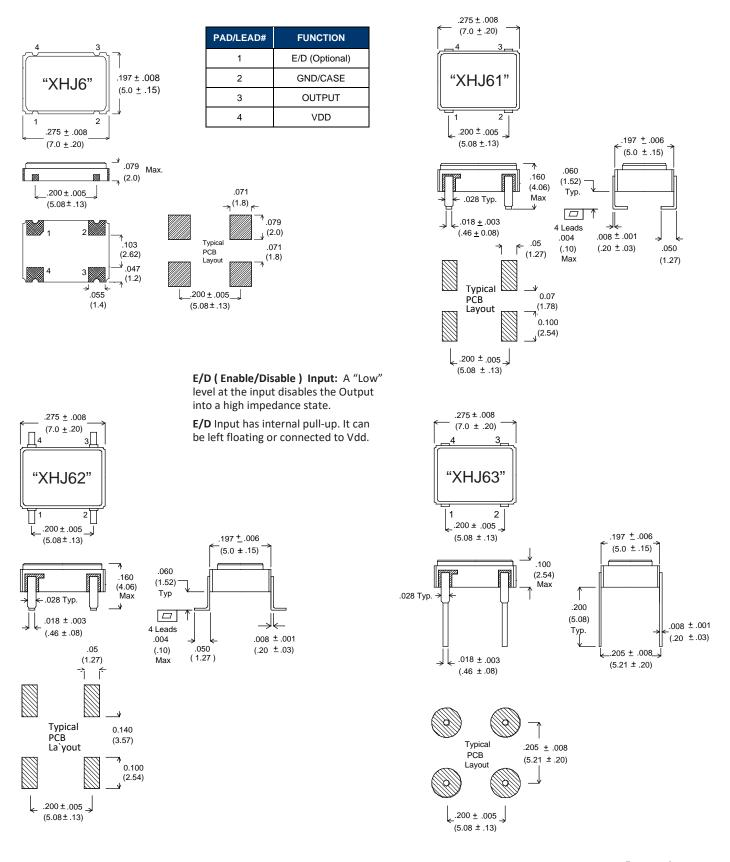


Typical Freq. Stability Vs. Temperature





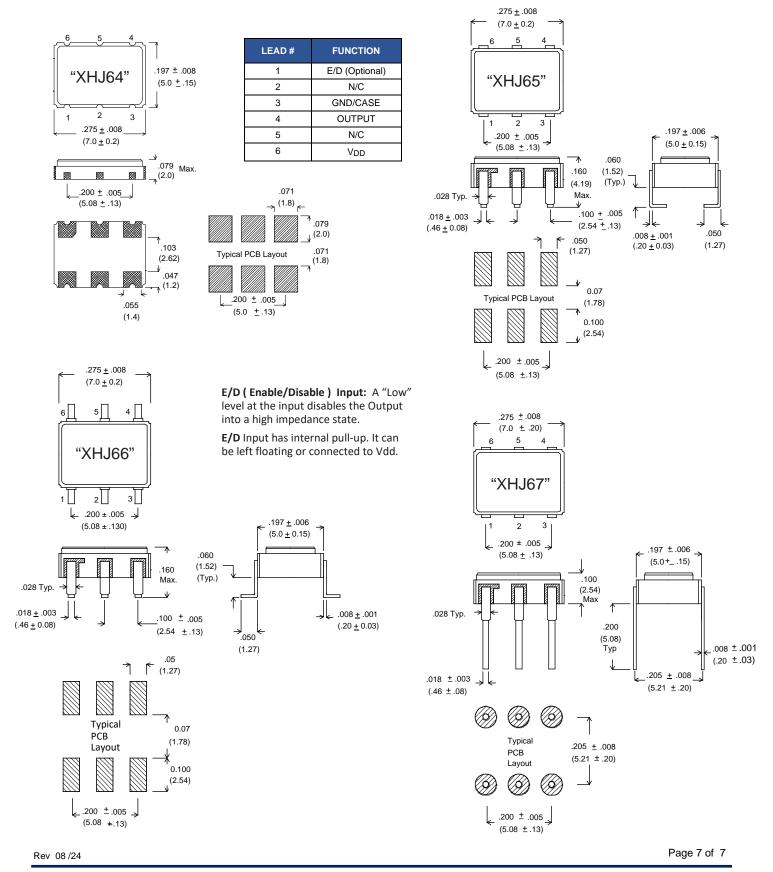
Package Outline and Pin Connections – Dimensions are in inches (mm)



Page 6 of 7



Package Outline and Pin Connections – Dimensions are in inches (mm)



Xsis Electronics, Inc., 12620 W. 63rd St., Shawnee, KS 66216 Tel. 913-631-0448 Fax. 913-631-1170, www.xsis.com, email xsis@xsis.com